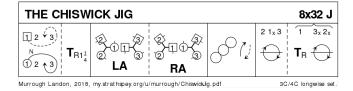
# **Chiswick - 9 December 2018 Kilts & Posh Frocks**

MCs Danielle & Jerry ~ 6.30 pm - 10.15 pm. Live music by David Hall and his Scottish Dance Band ~ **# Dance will be walked through.** 

**1 THE CHISWICK JIG** J32 · 3/4L

Murrough Landon · Crib: E-cribs · Diagram: Keith Rose's Diagrams

- 1-- 1c dance down between 3c, cast up to 2pl ; turn RH 1 ¼
- 9-- 1M+2c & 1W+3c LHA, pass Lsh ; 1M+3c & 1W+2c RHA, finish facing 1cnrs
- 17-- Reel4 in 1diag, on [23-24] 1c pass Rsh to 2plx (2,1x,3)



25-- 2c+1c+3c chase clw ½; 2c+3c chase clw ½ while{4} 1c turn RH (2,1,3)

Three Hands across, Diagonal reel of four ~ Easier

#### 2 STAIRCASE IN STYRIA R40 · 5/5L

Margaret Gray: CD booklet of The Sunday Class Dance Book 2 · Crib: MiniCribs · Diagram: Keith Rose's Diagrams

- **1-8** 1s+2M also 3s+4M dance RH across, 1s+2L also 3s+4L dance LH across
- **9-16** 1s+4M also 3s+5M dance RH across, 1s+4L also 3s+5L dance LH across & 1L also 3L end facing out Ladies side with partners behind them
- 17-24 1s & 3s dance out Ladies' side & cast up 1 place, cross to Mens side & cast up to original place Ladies looping round by the right

STAIRCASE IN S	STYRIA			5x40 R				
		1) 1) 3 3 4 5		-4 1 1 3 3				
$\mathbf{RA}_{1_{4}^{1}}$	LA	RA		$LA_{1\frac{1}{4}}$				
$ \begin{array}{c c}                                    $	<b>X</b> <sub>R</sub> 7	(2) $(1)$ $(2)$ $(1)$ $(3)$ $(2)$ $(2)$ $(2)$ $(3)$	<sup>1</sup> x <b>X</b> R ⊂	$\begin{array}{c} & & & \\ & & & \\ & & & \\ & & & \\ & & & \\ & & & \\ & & & \\ & & & \\ & & & \\ & & & \\ & & & \\ & & & \\ & & & \\ \end{array}$				
Margaret Gray 5C/5C longwise set.								

- 25-32 1s cross & cast 1 place, 1s followed by 3s dance up & cast (1s to 3rd place, 3s to 2nd place)
- **33-40** 1s cross & cast 1 place, 1s followed by 5s dance up & cast (1s to 5th place, 5s to 4th place). 2 3 4 5 1

NB - No stepping up or down until bar 27

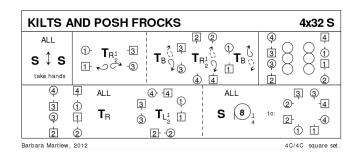
Three Hands across on sides ~ Medium

#### 3 KILTS AND POSH FROCKS

S32 · 4S Dance will be walked through

Barbara Manning & Ken Martlew · Crib: E-cribs · Diagram: Keith Rose's Diagrams

- 1-- All set I advance and touch hands ; retire I set
- 9-- 1c+3c change place with opposite by half turn and cast away ; 2c+4c repeat while{4} 1c+3c Turn BH {3} and pivot R to face side couple in parallel lines across
- 17-- Parallel Reels4 across
- **25--** All turn cnr RH I turn P LH ½ ; All set I Circle4 L ¼ round (2,3,4,1)

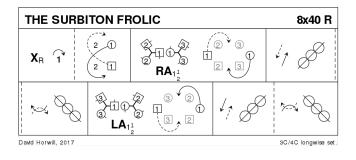


# Advance&Retire, with Setting, Half-turn and cast-away ~ Medium

### 4 THE SURBITON FROLIC R40 · 3/4L Dance will be walked through

David Horwill · Crib: E-cribs · Diagram: Keith Rose's Diagrams

- 1-- 1c cross RH I cast off (2c up) ; ½ Fig8 up (2,1,3)
- 9-- 2c+1W & 1M+3c 1½ RHA I 1c cast to 2pl (2x,1,3x)
- 17-- 1c ½ diag. Reel4 (Rsh to 1cnr[pos]) ; ½ diag. Reel4 (Rsh to 2cnr) (3,1x,2)
- **25--** 3c+1W & 1M+2c 1½ LHA I 1c cast to 2plx (3x,1x,2x)
- **33--** 1c ½ diag. Reel4 (Rsh to 3cnr) ; ½ diag. Reel4 (Rsh to 4cnr) (2,1,3)

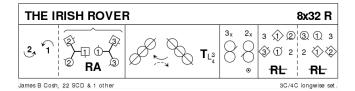


# Three-Hands across (6-bars), Half Diagonal Reel-of-four ~ Medium

# 5 THE IRISH ROVER R32 · 3/4L

James B Cosh: Twenty Two SCD · Crib: MiniCribs · Diagram: Keith Rose's Diagrams

- **1-8** 1s dance down below 3s & cast up to 2nd place own sides, 1L dances RH across with 2s **while** 1M dances RH across with 3s
- **9-16** 1s dance 1/2 diagonal reel of 4 with 1st corners, 1/2 reel with 2nd corners & 1/2 turn LH in centre to face 1st corners



17-24 1s dance reels of 3 across giving LSh to 1st corners ending in 2nd place own sides

**25-32** 1s dance Diag R&L (1M crossing down & 1L crossing up to start)

Half-Diagonal Reels, Diagonal Rights & Lefts ~ Medium

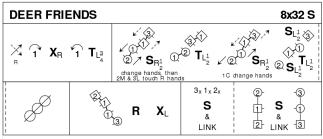
#### Dance will be walked through

#### **6 "DEER" FRIENDS** S32 · 3/4L

Bob Anderson: The Saint Martin Coll. of New Scottish Country Dances vol. 1 · Crib: MiniCribs · Diagram: Keith Rose's Diagrams

**1-8** 1s cross down RH, cast behind 3s, cross RH, cast up 1 place, turn 3/4 LH to join RH with 3rd corners in a diagonal line

9-12 Balance in Line figure:
9 All set 1 step Right, change hands so that 1s and 3rd corners take LH
10 1s and 3rd corners 1/2 turn LH, retain LH and 1s join RH in middle of line



Bob Anderson, 2000, Saint Martin Collection of New SCDs

3C/4C longwise set.

11 All set 1 step R, 1s join LH & drop hands with corners
12 1s 1/2 turn LH to face 3rd corners while corners set 1 step Left turning to face diagonally in

- **13-16** 1s dance 1/2 diagonal reel of 4 with 3rd corners, finish facing 4th corners
- 17-24 Repeat bars 9-16 with 4th corners, 1s crossing LH to finish in 2nd place opp sides End (3)(1)(2)
- 25-32 Set and link for 3 couples twice to finish 213 on own sides

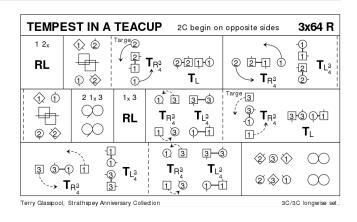
 $\ensuremath{\texttt{\#}}$  Balance-in-Line: Change-hands, Half-turn Left-hands, Half-Diagonal Reel-of-four  $\sim$  Medium

# 7 TEMPEST IN A TEACUP R64 · 3/3L

Terry Glasspool: The Strathspey Anniversary Collection · Crib: E-cribs · Diagram: Keith Rose's Diagrams

2c begin on opposite sides (1,2x,3)

- 1- 1c+2c R&L, M face out
- 9-12 1c+2c ½ L-Chain, finish in line across with W RHJ
- 13-20 1c+2c The Targe [1W+2W turn RH <sup>3</sup>⁄<sub>4</sub> as 1M+2M chase <sup>1</sup>⁄<sub>4</sub> cclw onto midline I middles turn ends LH ; repeat, finish with <sup>3</sup>⁄<sub>4</sub> turn to sidelines]
- **21-24** 2c+1c ½ L-Chain (2,1x,3)
- 25- Parallel Reels3 on the sides (1c starts down, Rsh to 3c) (2,1x,3)
  33-56 1c+3c repeat [1-24] with M and W
- interchanged (2,3x,1)



57– Parallel Reels3 on the sides (3c starts up, Rsh to 2c) (2,3x,1)

Repeat twice

Half Ladies' Chain, Targe, Parallel Reels-of-Three ~ Harder

#### 8 CITY LIGHTS J32 · 3/4L

#### Dance will be walked through

Nicola Scott: RSCDS LII 1 · Crib: MiniCribs · Diagram: Keith Rose's Diagrams

- **1-8** 1s turn RH, cast (2s step up), turn 1.1/4 LH to face 1st corners
- 9-12 Corners Pass & Allemande Turn: As Corners Pass & Turn except corners dance in, join RH & Lady dances under Man's arm. Lady curves out to place as Man retires.
- **13-16** 1s in centre turn 1.1/4 LH to face 2nd corner pstns **while** corners chase clockwise 1/2 round

CITY LIGHTS 8x32 J 23 <u>\_\_\_\_</u> Allemande turr 2 ′з  $\mathbf{T}_{\rm B}$ Ū(ĺ)  $\mathbf{T}_{L1^{1}_{4}}$ ()**T**L1<sup>1</sup>/<sub>2</sub> W turns under M's 2 / 3 01 R arm 3<sub>x</sub> 2<sub>x</sub> 213 1<sub>x</sub> Allemande turn 3 2 2 3 Witurn ഹ -110  $\mathbf{T}_{L1^{1}}$  $\mathbf{T}_{R}$ 6 5 з 2  $\Diamond$ RA or birl Nicola Scott, RSCDS Book 52.1 3C/4C longwise set

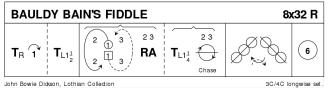
- 17-24 Repeat 9-16 with 2nd corner pstns. 1s end in centre LSh to LSh facing opp sides
- 25-32 1L+2s & 1M+3s dance RH across; all turn partners RH (or birl) 2 1 3

# Corners Pass & Allemande Turn ~ Medium

#### 9 BAULDY BAIN'S FIDDLE R32 · 3/4L

John Bowie Dickson: Montréal 60th Anniversary · Crib: MiniCribs · Diagram: Keith Rose's Diagrams

- **1-8** 1s turn RH, cast 1 place, turn LH 1.1/2 times 2nd place opposite sides
- 9-16 1M casts up, crosses & casts to 2nd place own side as 1L cast down 1 place, crosses & casts up to 2nd place while 2s+3s dance RH across once round 1s turn LH 1.1/2 times to face 1st co opposite corners



round 1s turn LH 1.1/2 times to face 1st corners positions while 2s+3s chase clockwise to opposite corners

- 17-24 1s dance 1/2 diagonal reel of 4 with 1st corners & 1/2 reel of 4 with 2nd corners
- 25-32 2s+1s+3s dance 6H round & back

Four hands across, Chase ~ Harder

#### 10 INTERVAL

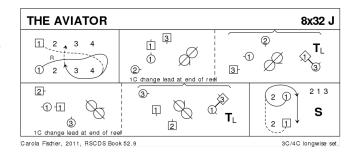
### **11 THE AVIATOR** J32 · 3/4L

### Dance will be walked through

Carola Fischer: RSCDS LII 9 · Crib: MiniCribs · Diagram: Keith Rose's Diagrams

- **1-8** 1s lead down, on bar 4 1M crosses partner in front & 1L followed by 1M cast up behind 4M & 3M into 2nd place (2s step up 3-4)
- 9-16 1s (1L leading) dance 1/2 alternating tandem reel with 1st corners; 1M continues reel with corners passing 3L LSh while 1L+3M turn LH
  17-24 1s (1M leading) dance 1/2 alternating

tandem reel with 2nd corners; 1L



continues reel with corners passing 2L LSh **while** 1M+3L turn LH. 1s end in 2nd place opp sides, 1L facing out

**25-32** 1s dance up, round 2s by RSh (1L behind 2M, 1M in front 2L) & 1M followed by 1L cast 1 place, across set to end in 2nd place own side (6 bars). All 3 couples set

# Half Diagonal Reel-of-three with lead change ~ Harder

#### **12 DA RAIN DANCIN'** R32 · 3/4L

Ron Wallace: Whiteadder Collection · Crib: MiniCribs · Diagram: Keith Rose's Diagrams

- **1-8** 1s dance down below 3s, cast up round 3s to 2nd place own side, 2s+1s+3s set & cross RH
- 9-16 1s dance up round 2s & cast down to 2nd place opposite sides, 2s+1s+3s set, 1s turn LH to face 1st corners while 2s & 3s cross LH
- 17-24 1s dance 'Hello-Goodbye' setting with 1st corners & 3/4 turn RH to face 2nd corners, 1s dance 'Hello-Goodbye'

DA RAIN DANCIN' 8x32 R							
213		2 <sub>x</sub> 1 <sub>x</sub> 3 <sub>x</sub>	2 <sub>x</sub> 3 <sub>x</sub> 1 <sub>x</sub>				
	$\bigvee_{N}^{1}$ $(\mathbf{\hat{1}})$	S	$\mathbf{X}_{L}$ $\mathbf{T}_{L}$				
	S 1 T <sub>F</sub>	3 13 4 3	2 1 3 6				

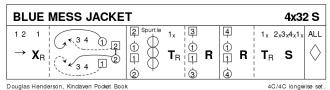
- setting to 2nd corners & 3/4 turn RH to end 2nd place own side
- 25-32 2s+1s+3s circle 6H round & back

'Hello-Goodbye' setting (with turn) ~ Medium

# **13 THE BLUE MESS JACKET** S32 · 4/4L Dance will be walked through

Douglas Henderson: Kinclaven Pocket Book of Six Scottish Country Dances · Crib: MiniCribs · Diagram: Keith Rose's Diagrams

- **1-8** 2s followed by 1s lead down the middle, 1s cross & cast up to top & turn in to face 2s who have danced back to place
- 9-16 1s dance 1/2 reel of 4 with 2s & 1/2 turn partner RH to face 3s, 1s dance 1/2 reel of 4 with 3s & 1/2 turn partner RH to face 4s



- 17-24 1s dance 1/2 reel of 4 with 4s & 1/2 turn RH & continue turn to end in 4th place opposite sides & all set
- 25-32 All Petronella to centre & set, Petronella to own sides & set

# Lead down, Spurtle, Half Petronella ~ Medium

#### **14 THE COMMITTEE MEETING** R32 · 3/4L

Ann Dix: Reel Friends Book 3 · Crib: MiniCribs · Diagram: Keith Rose's Diagrams


- **1-8** 1s dance reflection reels of 3 on own sides (1s in & down)
- 9-16 1s set & cast, cross RH & cast round 1st corners
- **17-24** 1s dance 1/2 reels of 3 across (1L with 2s, 1M with 3s) end between 2s/3s facing down/up in lines of 3 across, all Set+Link for 3
- **25-32** 2s+1s+3s circle 6H round back

Reflection Reels of Three, Set+Link for Three ~ Medium

### 15 MISS JOHNSTONE OF ARDROSSAN

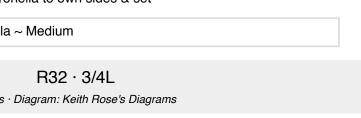
Roy Goldring: 14 Social Dances for 2000 · Crib: MiniCribs · Diagram: Keith Rose's Diagrams

- **1-8** 1s set & cast 1 place, 1s followed by 3s dance up & cast - 1s to 3rd place & 3s to 2nd place
- **9-16** 1s cross down & dance reflection reels of 3 with 4s+5s on opposite sides - 1s end in 3rd place opposite sides

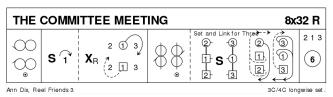


- **17-24** 1s cross up & dance reflection reels of 3 on own sides with 2s+3s 1s ending in 3rd place own sides
- 25-32 1s set & cast down 1 place, 1s followed by 5s dance up between 4s & cast 1s to 5th place & 5s to 4th place

Mirror Reels: cross down/up ~ Easier



R32 · 5/5L



## 16 CHERRYBANK GARDENS S32 · 3/3L Dance will be walked through

John Drewry: Bankhead Book Part 1 · Crib: MiniCribs · Diagram: Keith Rose's Diagrams

- **1-8** 1s+2s set & Petronella-in-tandem twice to end with 2s+1s on opposite sides having changed places
- 9-16 2s+1s set & 2s cross RH & 1s LH, 1L dances RH across with 2s & 1M with 3s
- 17-24 1s+3s Set+Link & circle 4H round to left
- 25-32 2s+3s+1s dance Grand Chain (2s crossing to commence)

CHERRYBANK GARDENS 3x32 S							
1 2 Petronella in Tandem	$2_{x} 1_{x}$ $2_{x} 1_{x}$	2 1 1 3					
S → C R	S X <sub>R</sub> X <sub>L</sub>	RA RA					
Set & Link 13	3 1	2 3 -1					
S (1)	4	<b>CHAIN</b> 2 3 1					
John Drewry, 1991, Bankhead 1		3C/3C longwise set.					

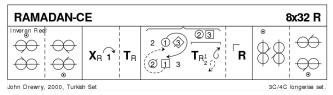
# Petronella-in-tandem, Right-Hands across, Set+Link for two ~ Medium

### **17 RAMADAN-CE** R32 · 3/4L

Dance will be walked through

John Drewry: The Turkish Set · Crib: MiniCribs · Diagram: Keith Rose's Diagrams

- **1-8** 1s dance Inveran Reels with 2s+3s
- 9-16 1s cross RH, cast 1 place & turn RH to face 1st corners
- 17-24 1s dance RSh round 1st corner, pass RSh & dance RSh round 2nd corner to end 2nd place opposite side **while** 1st



corners dance in, 1/2 turn RH, twirl & dance out to each others place, 2nd corners dance similarly. (3)(1)(2)

**25-32** 1s dance 1/2 LSh reels of 3 across (Man at top with 3s & Lady at bottom with 2s), 1s dance 1/2 RSh reels of 3 on own sides (Man Down, Lady up)

# Inveran Reels, Corners-pass, Half-turn & Twirl ~ Harder

### **18 MISS ALLIE ANDERSON** J32 · 3/4L

Mina Corson: The Leaflet Dances with Music · Crib: MiniCribs · Diagram: Keith Rose's Diagrams

- 1-8 1s+2s+3s all clap, 1L+2L+3L dance RSh round partners & 3s followed by 2s+1s lead down
- 9-16 All 1/2 turn (Lady under Man's R arm) & 1s followed by 2s+3s lead back to top, 1s+2s+3s set & 1/2 turn partner RH ending in centre of dance

MISS ALLIE ANDERSON 8x32							
ALL	1 2 3	123	123	1 x 2x 3x	123	12	×12
**	(1)(2)(3)	$\xrightarrow{R}$	$\mathbf{T}_{R_{2}^{1}} \leftarrow_{R}$	S $T_{R_2^1}$	PROM	1€€2	2 I
	NE/NE/NE/		right arm			RA	LA

Mina Corson, RSCDS Leaflet 14

3C/4C longwise set.

- 17-24 1s+2s+3s dance Promenade
- **25-32** 1s+2L dance RH across, 1M ending in 2nd place (2M step up 27-28) 1s+2M dance LH across (2L step up 31-32) 1s end in 2nd place own side

Lead down&up, Promenade, Three-Hands across ~ Medium

#### **MRS MACPHERSON OF INVERAN** 19

John Drewry: Bon Accord Book of Scottish Country Dances · Crib: MiniCribs · Diagram: Keith Rose's Diagrams

R32 · 3/4L

- 1-8 1s dance Inveran Reels with 2s+3s
- 1s turn RH 1.1/2 times moving down to 9-16 2nd places (opposite sides), 1s cast up behind 2s & cross down to 2nd place own side
- 17-24 2s+1s+3s dance Grand Chain
- 2s+1s+3s circle 6H round & back 25-32

Inveran Reels, Grand Chain ~ Easier

#### MRS MACPHERSON OF INVERAN 8x32 R 213 $\bigotimes$ $\bigcirc$ $\mathfrak{T}$ **T**<sub>R1</sub>1 CHAIN 6 Ó ÒÒ (2]1 to 21x 3C/4C longwise set John Drewry, 1964, Bon Accord Book

20 **NOTTINGHAM LACE** R96 · 4S

Jenny Bradley: Nottingham Lace · Crib: MiniCribs · Diagram: K

#### PART 1

- All dance 1/2 Grand Chain & set to 1-8 partners, 3/4 turn RH to end with Ladies in centre for LH across 9-12 Ladies dance LH across 1/2 way while Men dance 1/4 way round clockwise,
- Ladies 1/2 turn nearest Man RH 13-16 Men dance LH across 1/2 way while Ladies dance 1/4 way round clockwise & all 1/2 turn partners RH
- All repeat bars 9-16 to original places 17-24

ram: Keith	Rose's [	Diagra	ams			-			
NOTTING	GHAM L	ACE						96 R	
	ALL	/	4	ALL	1	2 -3`¥	ALL		
CHAIN	S T <sub>R4</sub> 3	33		$\mathbf{T}_{R_2^1}$	12	1. 4. 4. 4.	$\mathbf{T}_{R^1_2}$	R   R  (T <sub>R4</sub> )	
	। ) ) (1) (1) (1) (1) (1) (1) (1) (1) (1)	<u>्</u>	ALL			-@ -9 -9 -9 -9 -9 -8 -8	2 4 <b>R</b>	R	
25 R B	tingham Laœ		1		4)-	-4		8 bars 1-24 square set.	
,							.0/10		

Extra

PART 2

25-32 1L & 3M change places RH, cast behind 4s & change places RH to join end of line while 1M & 3L dance similarly behind 2s, all set

- 33-40 All Adv+Ret, 1s+2L+4M also 3s+2M+4L circle 4H round to left to end in line across (1s & 3s in centre of line)
- All Adv+Ret, circle 8H round 1/2 way to end in Sq.Set opposite to original places 41-48

PART 3

49-72 Repeat PART 2 with 2s & 4s as dancing couples, all ending in original places

#### PART 4

73-96 Repeat PART 1

Advance+Retire, Half-Left Hands-across, Half-turn-in ~ Harder

#### 21 THE MONTGOMERIES' RANT

Produced by the SCD Database <a href="http://my.strathspey.org/dd/">http://my.strathspey.org/dd/</a> on 30 October 2018, 15:42

9/9

Castle Menzies (18C): RSCDS X 1 · Crib: MiniCribs · Diagram: Keith Rose's Diagrams

- 1-8 1s cross RH & cast down to 2nd place, cross LH & 1L casts up while 1M casts down
- 9-16 1s dance reels of 3 across, 1L with 2s & 1M with 3s
- 17-24 1s with nearer hands joined (Lady on Mans left) set to 2L & turn inwards to set to 3M, set to 3L & turn inward & set to 2M End facing own 2nd corner

R32 · 3/4L

25-32 2s+1s+3s dance reels of 3 on opposite sides 1s giving RSh to 2nd corner, 1s cross RH to 2nd place own sides

James Cosh, 1959, 22 SCD & 1 other

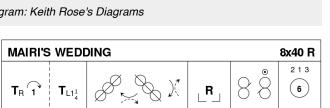
Reel of three across, Set to Corners ~ Easier

### 22 MAIRI'S WEDDING R40 · 3/4L

James B Cosh: Twenty Two SCD · Crib: MiniCribs · Diagram: Keith Rose's Diagrams

- 1-8 1s turn RH & cast to 2nd place, 1s turn LH to face 1st corners
  9-16 1s dance 1/2 diagonal reel of 4 with 1st corners, 1s dance 1/2 diagonal reel with 2nd corners
  7-24 1s dance 1/2 diagonal reel with 3rd
- **17-24** 1s dance 1/2 diagonal reel with 3rd corner (pstns), 1/2 diagonal reel with 4th corner (pstns)
- 25-32 1s dance reel of 3 across (Lady with 2s, Man with 3s LSh to 1st corner)
- 33-40 2s+1s+3s circle 6H round & back

Half Diagonal Reels of four ~ Medium



THE MONTGOMERIES' RANT 8x32 R ₃ S (2 🗋 3 D S Q  $\langle \rangle$ 3 D Ð (  $\langle \rangle$ 2 (1) 3 S 3 S Q Castle Menzies, 1749, RSCDS Book 10.1 C/4C long

Extra

Extra

3C/4C longwise set